CGA1A2X7R1C222K030BA



TDK item description CGA1A2X7R1C222KT****

Applications	Automotive Grade	Democratic in ref
Feature	General General (Up to 50V) AEC-Q200 AEC-Q200	
Series	CGA1(0603) [EIA 0201]	
Status	Production	

	Size
Length(L)	0.60mm ±0.03mm
Width(W)	0.30mm ±0.03mm
Thickness(T)	0.30mm ±0.03mm
Terminal Width(B)	0.10mm Min.
Terminal Spacing(G)	0.20mm Min.
Recommended Land Pattern (PA)	0.25mm to 0.35mm
Recommended Land Pattern (PB)	0.20mm to 0.30mm
Recommended Land Pattern (PC)	0.25mm to 0.35mm

Electrical Characteristics		
Capacitance	2.2nF ±10%	
Rated Voltage	16VDC	
Temperature Characteristic	X7R(±15%)	
Dissipation Factor (Max.)	5%	
Insulation Resistance (Min.)	10000ΜΩ	

Other	
Soldering Method	Reflow
AEC-Q200	Yes
Packing	Punched (Paper)Taping [180mm Reel]
Package Quantity	15000pcs

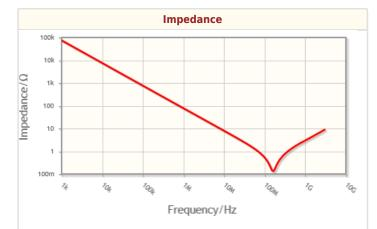
! Images are for reference only and show exemplary products. ! This PDF document was created based on the data listed on the TDK Corporation website.

! All specifications are subject to change without notice.

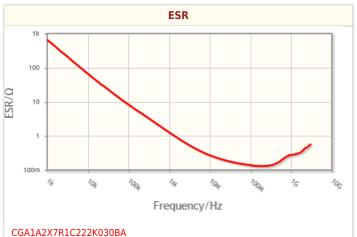
CGA1A2X7R1C222K030BA



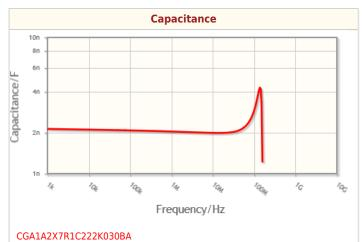


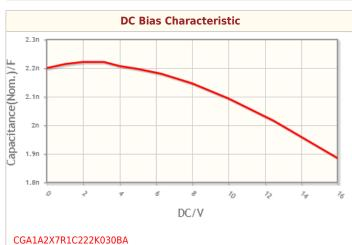


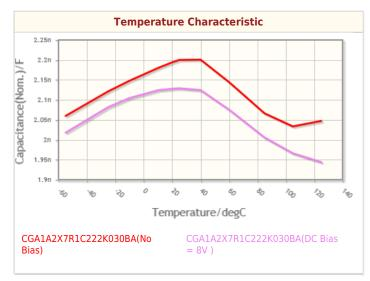
Characteristic Graphs(This is reference data, and does not guarantee the products characteristics.)

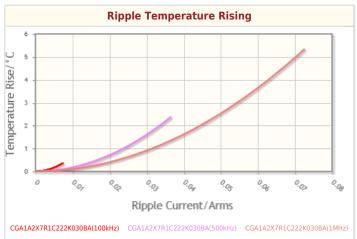


CGA1A2X7R1C222K030BA









! Images are for reference only and show exemplary products.

! This PDF document was created based on the data listed on the TDK Corporation website.

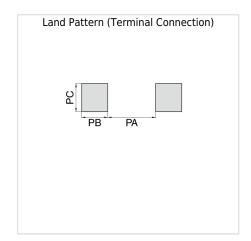
! All specifications are subject to change without notice.

Copyright(c) TDK Corporation. All rights reserved.

CGA1A2X7R1C222K030BA



Associated Images



! Images are for reference only and show exemplary products.

! This PDF document was created based on the data listed on the TDK Corporation website.

! All specifications are subject to change without notice.